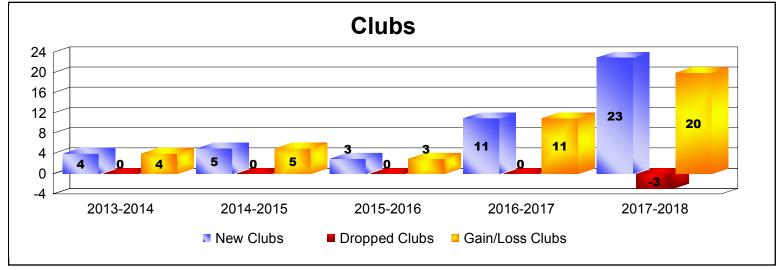
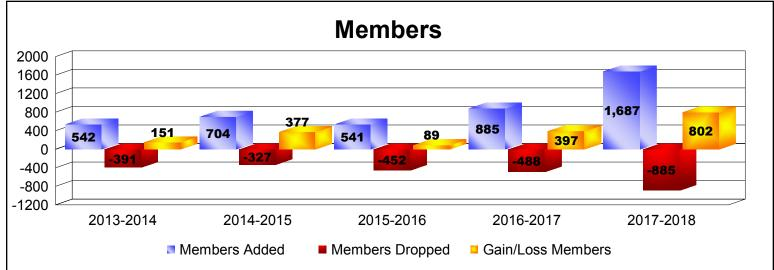
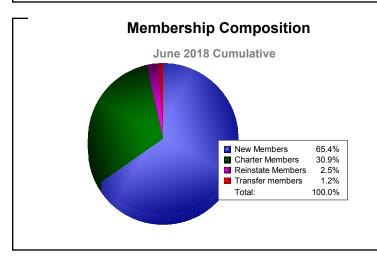
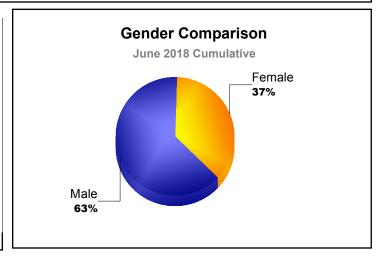
District 3231A2 As of June 2018 Cumulative

Year	New Clubs	Dropped Clubs	Gain/ Loss Clubs	New Members	Charter Members	Reinstate Members	Transfer Members	Total Member Added	Total Members Dropped	Gain/ Loss Members
2013-2014	4	0	4	383	118	35	6	542	-391	151
2014-2015	5	0	5	545	126	12	21	704	-327	377
2015-2016	3	0	3	444	74	17	6	541	-452	89
2016-2017	11	0	11	604	260	20	1	885	-488	397
2017-2018	23	-3	20	1103	522	42	20	1687	-885	802
Average	9	-1	9	616	220	25	11	872	-509	363









MBR0065 Page 1 of 1 8/27/2018 9:25:49AM